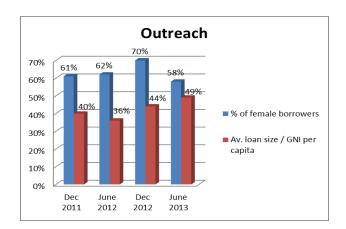
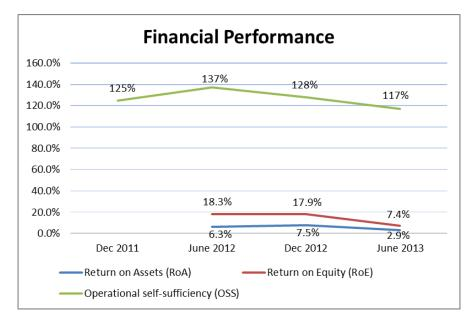
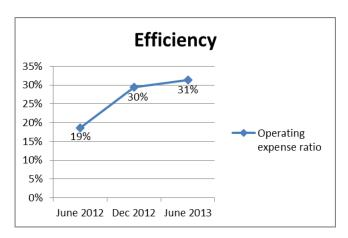
MFA Performance Monitoring & Benchmarking System

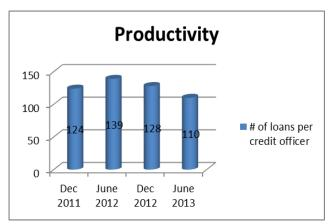
Evolution of Selected Performance Ratios











Note:		
Graphs are ba	sed on the following data sets:	
December 201	11: 13 MFIs (3 DTMFIs, 6 NDTMFIs, 4 SCUs)	
June 2012:	12 MFIs (4 DTMFIs, 4 NDTMFIs, 4 SCUs)	
December 201	12: 16 MFIs (5 DTMFIs, 6 NDTMFIs, 5 SCUs)	
June 2013:	14 MFIs (5 DTMFIs, 4 NDTMFIs, 5 SCUs)	